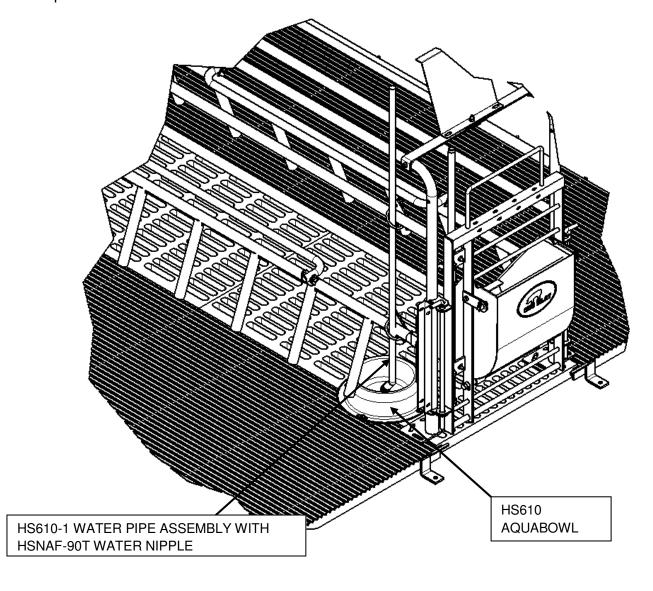
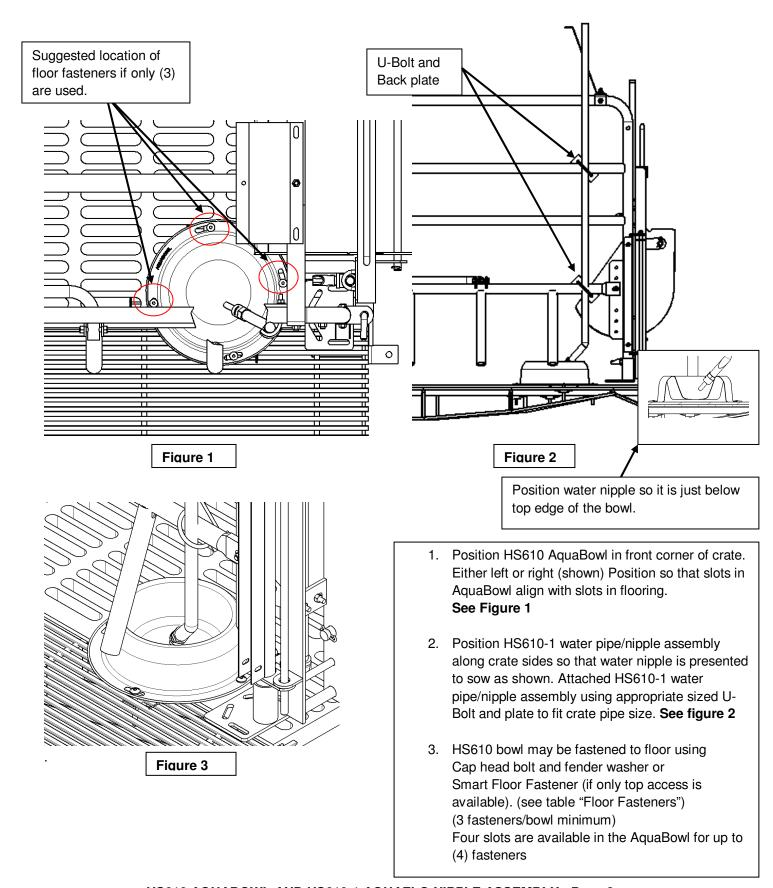
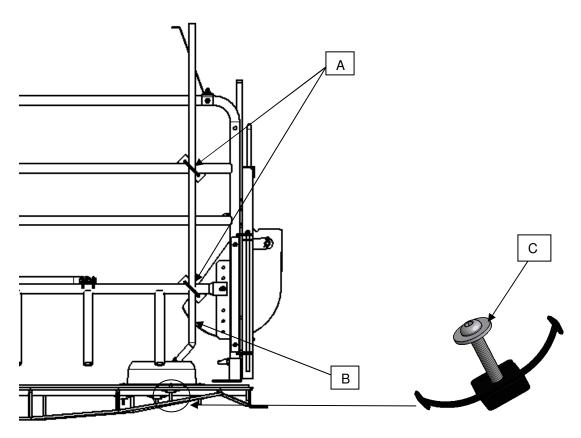


HS610 AQUABOWL WATERING SYSTEM

Installation: General guidelines for locating the HS610 AquaBowl and water nipple pipe. AquaBowl is designed with (4) wide slots around perimeter for a wide range of mounting positions.







[A] U-Bolt Installation Kits (2 required per water pipe assembly)

| Kit Part # | Description | Components | |
|------------|--------------------------------------|------------|--------------------------------|
| | | Bracket | U-Bolt |
| 1260971100 | Solid Rod Crate - 7/8" OD | 1260890100 | 9731240503 - 5/16" x 1 3/8" ID |
| 1250971100 | Advantage/Sampson - 1 315" OD tubing | 1260890100 | 9703120003 – 5/16 x 2 1/16" ID |
| 1000601100 | Furances Crote 1 66" OD tubing | 1020600100 | F221270000 F/16" v 2 1/0" ID |
| 1232601100 | European Crate – 1.66" OD tubing | 1232600100 | 5331370000 – 5/16" x 2 1/2" ID |

[B] Replacement Parts List

| Part # | Description | Components | |
|---------|----------------------------|--------------------------|-------------------------|
| HS610-1 | Water pipe/nipple assembly | HSNAF-90T - water nipple | 8153201500 – water pipe |

[C] Floor Fasteners (min. 3 per assembly)

| Part # | Description |
|--------------------|-------------------------|
| HS652 package of 4 | Fastener with M8 x 50mm |
| | bolt/washer |

This equipment must be installed in accordance with all State and Local Codes and applicable Regulations which should be followed in all cases. Authorities having jurisdiction should be consulted before installations are made.







Hog Slat, Inc. PO Box 300 Newton Grove, NC 28366

Phone: (910) 594-0219 Fax: (910) 594-1392

www.hogslat.com

Copyright © 2013 by Hog Slat, Inc.

HSART-208 - Revision A1